
Suspension luminaire

Schil

Liny Q RAL L600 8W 830 DW ze34001526





Complectation

Body	1
LED module	1
Conrol gear	1
Ceiling attachment	1
Suspension cord	1
Cable	1

Dimming by TRIAC accessible on request

The manufacturer reserves the right to change the configuration of the LED luminaire.

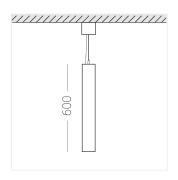
ERE 2

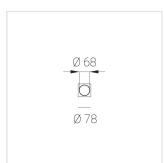
220-240 V

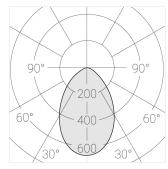


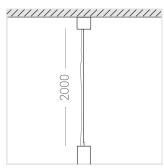
IP20 Ra >80

MAC 3









Specifications

 Measurements:
 78x78x600; 78x78x65 mm

 Net weight:
 2.75 kg

Tube square

Body: Gypsum Illuminant: LED

Electrical safety class: Degree of protection: IP20 Rated power: 8.1 w Luminaire luminous flux*: 508 lm 63.00 lm/w Light output*: Colorful temperature*: 3000 K Color rendering index*: Ra >80 Color temperature stability*: MAC 3 cos *: 0.95 LC 10/150-400/40 bDW SC PRE2 PRA:

All parameters marked with * are calculated values. Zenith uses tried and tested components from leading suppliers. However, it is possible for some LED technology-related faults to occur over the life of the product.

** — the manufacturer reserves the right to replace the power supply with a similar one with the same characteristics.

© Zenit STP zenit-stp.com